This printable pack is made for personal, non-commercial use.

No portion of this publication may be reproduced, stored in a retrieval system, or transmitted in any form or by any means- electronic, photocopy, mechanical, recording, or any other - except by express permission of the publisher, except as provided by U.S. copyright law.

Please share this file by linking to the post that they are found on.

YOU MAY:

- Use these files for personal use ONLY.
- Download the files to your personal computer.
- Print as many copies as you would like to use.

YOU MAY NOT:

- Edit any of the printables.
- Share my files with anyone else.
- Store them on any website or forum.
- Claim them as your own.
- Print and sell/distribute to others.

Clipart from:

Freepik © Freepik.com, VR Digital Design, and KatiesWish.etsy.com

Copyright ©2019 PocketOT.com

All rights reserved.


How to play:


Print and cut apart the 30 calling cards, and the 6 playing cards. For best results, print on heavy cardstock or laminate after printing.


Distribute a playing card to each player along with 25 place markers. The place markers can be small objects such as M&Ms, coins, buttons,e.t.c

Place the calling cards face down in a bowl. The caller should pick one calling card from the bowl and announce what the card says, or show the card tot the players. Any player who has that image on their card should mark it by covering it with the place markers.

To win: A player must fill 5 in a row or column, and shout BINGO! Continue calling the cards until someone shouts BINGO!









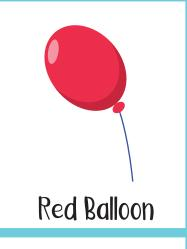




Drum























Patriotic Hat







Sunglasses

Red Pinwheel

Balloon with Star

Statue of Liberty

Heart